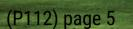
## **POLE BUILDINGS** Quality Built • Sturdy • Economical







CONTRACTORS, LLC 3563 Mahantongo Creek Road Dalmatia, PA 17017 merv@rockymtncontractors.com

717–979–5005 rockymtncontractors.com





## Contents

2–Car Garages3
2–3–4 Car Garages4
Garages With Porches5
Custom Garages6
Agricultural Buildings7
Photo Gallery8
Floor Plans9
Options10
Post Options11
Color Choices12-13
Base Prices/Construction Standards
14
Pole Building Options15
Exterior Home Improvements16

## **About Us**

The roots of our family business began when our parents broke ground on the Mahantango Mountain in 2004...and hit massive rocks. The name Rocky Mountain Structures was born.

They started off with a line of playhouses, sheds, and garages. In 2008 the construction demand brought opportunities to start a pole building crew.

After being an employee for six years, Merv married into the family . So, with Dad ready to lessen his workload, he offered the pole building division to his new son in law in April, 2022. Therefore Rocky Mountain Contractors was started, with the same family values and aspiration to give each customer a great experience.

We specialize in building custom pole buildings and garages. No project too small, we have you covered.

In 2023 we expanded our line of work that we offer to exterior home improvements which includes, new and reroofing, siding, timber frame porches and pavilions, etc.

## **Our Mission**

To provide quality products and services to our customers while building relationships that last a lifetime



## **2 Car Garages**



## (P101) 30' x 40' x 10' – 1,200 Sq. Ft.

- 2 9' x 9' Insulated Garage Doors
- 1 36" 9–Lite Entry Door
- 12" Eave & Gable overhangs
- 2 36" x 40" Windows
- Double Bubble (Condensation barrier)
- Green Posts
- 4" Cement Floor
- Clay Siding White Trim & Charcoal Roof

Base Price \$17,393.75 • With Options \$32,371.13

## (P102) 24' x 32' x 10' - 768 Sq. Ft.

- 2 9' x 8' Uninsulated Garage Doors
- 1 36" 9–Lite Entry Door
- 36" Wainscoting
- 4" Cement Floor
- Ash Grey Siding Colonial Red Roof, Trim & Wainscoting Base Price \$14,883.00 • With Options \$21,720.56



## (P104) 24' x 32' x 10' - 768 Sq. Ft.

- 2 9' x 8' Carriage Style Garage Doors
- 4 36" x 40" Windows
- 12" Eave & Gable Overhangs
- 4" Cement Floor
- Vinyl Siding
- Snowguards & Seamless Rain Gutters
- Montana Suede Vinyl Siding White Trim Textured Bronze Roof

```
Base Price $14,883.00 • With Options $24,890.36
```



## (P103) 28' x 30' x 10' - 840 Sq. Ft.

- 2 10' x 8' Carriage Style Garage Doors
- 6 36" x 40" Windows
- Green Posts
- Snowguards & Seamless Rain Gutters
- Double Bubble (Condensation barrier)
- Clay Siding Bronze Roof & Trim

Base Price \$14,500 • With Options \$28,840.06



"The Lord is the strength of my life, of who shall I be afraid?" - Psalms 27:1



## 2-3-4 Car Garages



#### (P106) 24' x 48' x 10' – 1,152 Sq. Ft.

- 4 9' x 8' Carriage Style Doors
- 3 36" x 40" Windows
- 12" Eave & Gable Overhangs
- 36" Wainscoting
- 36" Cupola
- Snow Guards & Seamless Rain Gutters
- 5" Cement Floor with 4' x 48' Outside Apron
- Double Bubble (Condensation Barrier)
- Green Posts
- Bone White Siding
   Slate Blue Trim & Wainscoting
   Pewter Grey Roof

Base Price \$17,856.00 • With Options \$42,395.00



### (P108) 30' x 40" x 10' -1200 Sq. Ft.

- 3 9' x 8' Carriage Style Garage Doors
- 1 36" x 40" Window
- 4" Cement Floor
- Stone Veneer Wainscoting
- Snowguards & Seamless Rain Gutters
- Clay Siding 
   Bronze Roof & Trim

Base Price \$17,394.00 • With Options \$38,075.00

#### (P105) 30' x 40' x 12' - 1200 Sq. Ft.

- 1 36" Entry Door
- 3 10' x 10' Insulated Garage Doors
- 2 36" x 40" Windows
- 4" Cement Floor with Outside Apron
- Beige Siding White Trim Brown Roof

Base Price \$20,480.00• With Options \$35,690.60



#### (P107) 30' x 56' x 16' – 1,680 Sq. Ft.

- 2 10' x 8' Insulated Garage Doors
- 1 12' x 14' 6" Insulated Garage Doors
- 2 36' x 40" Windows
- 5" Cement Floor with 4' x 56' Outside Apron
- Stone Veneer Perma Columns
- 12" Eave & Gable Overhangs
- Snow Guards & Seamless Rain Gutters
- 12" Eave & Gable Overhangs

Ash Grey Siding 
 Pewter Gray Trim & Roof

Base Price \$35,193.00 • With Options \$71,386.75



"We are very pleased with our building from Rocky Mountain Contractors! Merv was very and made the process easy. Highly recommend" – Mitch, PA

## **Garages with Porches**



## (P110) 30' x 36' x 10' - 1,080 Sq. Ft.

- 10' x 30' Porch with Soffit & Vinyl Post Sleeves
- 2 9' x 8' Insulated Garage Doors
- 4 36" x 40" Windows
- 12" Eave & Gable Overhangs
- 36" Wainscoting
- Green Posts
- Ash Grey Siding with Pewter Gray Trim & Roof
- Base Price \$16,759.00• With Options \$32,521.56



#### (P112) 30' x 40' x 10'- 1200 Sq. Ft.

- 2 9' x 8' Insulated Garage Doors
- 1 6' Double Door
- 4 36" x 40" Windows
- 12" Gable overhangs
- 10' x 10' Timber Framed Concrete Front Porch
- 36" Wainscoting
- 36" Cupola
- 4" Cement Floor
- Snowguards & Seamless Rain Gutters
- Ash Grey Siding with Pewter Gray Trim & Roof

Base Price \$17,394.00 • With Options \$36,448.11

### (P109) 30' x 40' x 10 ' - 1200 Sq. Ft.

- 1 20' x 9' Garage Door
- 3 36" x 40" Windows
- 4" Cement Floor
- 12" Eave & Gable Overhangs
- 8/12 Pitch Truss
- 12' x 20' Porch with Cement Floor
- Snowguards & Seamless Rain Gutters
- Light stone Siding White Trim Bronze Roof

Base Price \$17,394.00 • With Options \$51,735.25



### (P111) 40' x 60' x 12' - 2.400 Sq. Ft.

- 1 16' x 10' Garage Door
- 3 36" x 40" Windows
- 5" Cement Floor
- Green Posts
- 36" Wainscoting
- Interior Insulated with Metal Ceiling
- Snowguards & Seamless Rain Gutters
- 9' x 60' Porch with Cement Floor
- Pewter Grey Siding Black Roof & Trim & Wainscoting

Base Price \$31,823.00 • With Options \$79,067.97



Blessed are the merciful, for they shall be shown mercy." - Matthew 5:7

## **Gustom Garages**



## (P114) 30' x 50' x 12' - 1,500 Sq. Ft.

- 2 12' x 10' Insulated Garage Doors
- 1 6' Double Entry Door
- 3 36" x 40" Windows
- 12" Eave and Gable Overhangs
- Gambrel Attic Trusses w/ Inside Stairs
- 4" Cement Floor
- 36" Wainscoting
- Snowguards & Seamless Rain Gutters
- Sliding Door on Second Floor
- 2 36" Cupolas
- Beige Siding & Trim Brown Roof & Wainscoting

## Base Price \$23,444.00 • With Options \$70,259.99



### (P113) 30' x 32' x 10' 960 Sq. Ft.

- 2 10' x 9' Insulated Garage Doors
- 2 9–Lite Entry Door
- 3 36" x 40" Windows
- 1 60" x 40" Window
- 8/12 Pitch Attic Trusses
- 36" Wainscoting
- Second Floor with 36" Stairs
- Block Foundation with 4" Cement
- Charcoal Siding Black Roof & Trim

#### Base Price \$16,305.00 • With Options \$54,665.29



#### (P115) 26' x 60' x 10' – 1560 Sq. Ft.

- 5 9' x 8' Insulated Garage Doors
- 1 Solid Entry Door
- 2 24" x 24" Windows
- Green Posts
- 6/12 Roof Trusses
- Snowguards & Seamless Rain Gutters
- Gutters & Downspouts
- 36" Wainscoting
- 5" Cement Floor
- 12' x 2' Entrance Overhang

• Charcoal Siding • White Trim & Wainscoting • Black Roof Base Price \$24,684.00 • With Options \$49,831.40

(P116) 50' x 48' x 16' 2400 Sq. Ft. Base Price \$41,934.00 With Options \$74,799.28





6

"Great to work with!! Patient and answers all questions and obbers valuable input. I will definitely use Rocky Mountain Contractors again." – Joe Kobularik, PA

## **Agricultural Buildings**



### (P117) 32' x 48' x 14' - 1,536 Sq. Ft.

- 1 16' x 12' Garage Door
- 1 12' x 12' Garage Door
- 1 9 Lite Entry Door
- 4 36" x 40" Windows
- 6" Cement Floor with Outside Apron
- Snowguards & Seamless Rain Gutters
- White siding 
   Forest Green Roof & Trim

Base 27,921.00 • With Options 49,847.40

## (P118) 40' x 75' x 14' - 3,000 Sq. Ft.

- 1 20' x 14' Split Slider Door
- 1 8' x 10' Slider Door
- 12" Eave & Gable Overhangs
- Green Posts
- 36" Wainscoting
- 8' x 24' Timber framed Porch
- Barn Red Siding & Bronze Roof & Trim
- Base 39,971.75 With Options 60,116.35





### (P120) 40' x 30' x 10' – 1,200 Sq. Ft.

- 2 9' x 8' Insulated Garage Doors
- 1 8' x 8' Insulated Garage Door
- 4 36" x 40" Windows
- 12" Eave & Gable Overhangs
  - 4" Cement Floor with Outside Apron
- 36" Wainscoting
- Ash Grey Siding White Trim Textured Shadow Grey Wainscoting & Roof

Base Price \$17,394.00 • With Options \$41,099.00

SITE PREP Base Price \$3.00 Sq. Ft. Includes

- Creating A Level Site For Building
- All 2 B Stone Required For Cement Base
- Putting All Excess Dirt On A Pile

If site is more than 1' off level. If you want us to remove excess dirt and or finish grading and seeding grass when project is completed, please ask sales rep for a quote.



"Blessed are they whose hope and trust is in the Lord." – Teremiah 17:7

## **Photo Gallery**























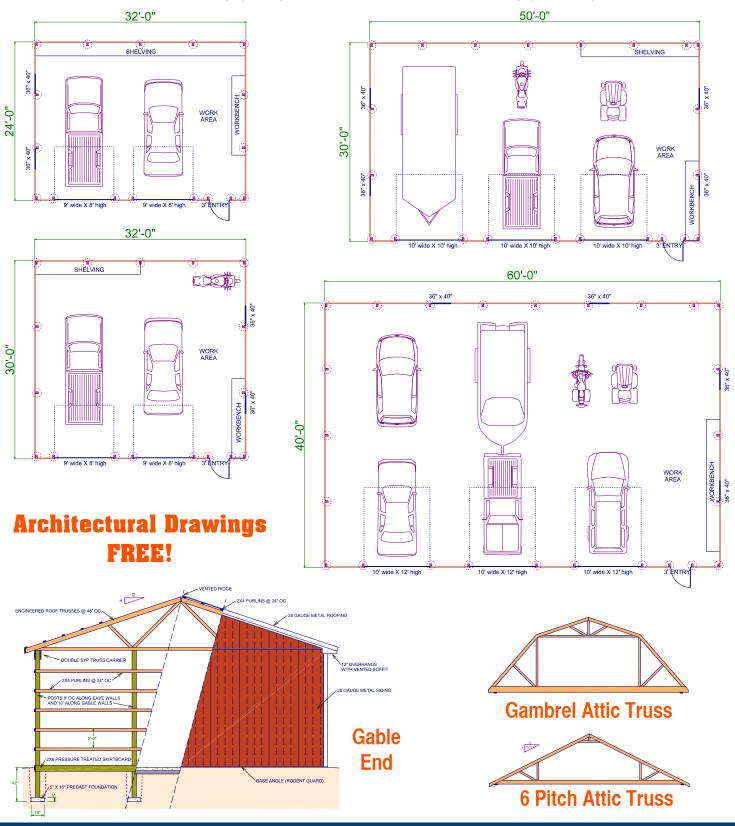


8

"Top notch company. All work completed correctly and on-time. All workers were professional and worksite was kept clean including when it was completed" — Frank Lee, PA

## **Floor Plans** When you Build ... Bigger is Better!

Most folks underestimate future storage needs. Take a look at some of our Floor Plans to help you get an idea what size building you may need.



Our Blue Prints & Insurance Certificates help Make Your Building Permit Process a Breeze! 9

## **Options**



Gutters



**Snow Guards** 



**Metal Finished Interior** 



Attic Storage



Double Bubble (Condensation Barrier) A Popular Roof Option. Also a Great Idea for Walls.

10



Insulated Walls with White Metal Ceiling

"All I can say is I couldn't be any happier. Merv and his crew were just amazing, they worked around the clock to get the job done and done right! They did a beautiful job on our garage and I would highly recommend them! Merv and the crew were just really great guys" -Robby Parsons, 74

## **Pole/Posts Standards**

Standard Post Spacing is 8 ft. Set on Precast Footers 42" Below Ground Level for Optimum Frost Uplift Protection

## **Solid Sawn Posts**

Standard on Buildings with 8', 10', 12' Walls

Solid sawn posts are just as their name suggests. Our 4' x 6' posts are sawn from solid wood and treated with .60 (ground contact) treatment.

## **GluLam Posts**

## Standard on Buildings with 14' or Higher Walls

Glued–laminated timber, or GluLam, is a timber product manufactured from dimensional lumber, called laminating stock. This laminating stock comes in 2" nominal thickness and varying widths. The lamstock is finger–jointed together end to end, then glued together in laminations using waterproof, state of the art adhesives, creating a high strength–to–weight ratio. They are known for their strength, straitness, and resistance to twisting and warping. That means they are great for taller buildings, or cases involving high wind and/or snow loads.

The bottom 6' are treated for ground contact. 3–Ply 2' x 6' GluLam Posts are our standard. 4 or 5 ply posts are used on largest commercial buildings based on building code regulation.

## **Eliminate In-Ground Post Decay and Rot**

## **The Green Post**

## Option #1 – Our Most Popular Upgrade

The most affordable in–ground solution to post decay, the Green Post provides superior protection from the harmful effects of concrete, microorganisms, corrosive soils agents, soil nutrients, moisture, and oxygen that can cause rot and post failure.

Four features give the The Green Post it's strength: 1) the bottom 6 ft or the entire post is treated for ground contact, 2) the bottom of the post is notched to maximize uplift restraint, 3) the post is coated with a protective layer of bituminous coating that has been used in resisting rot for over a thousand years, and 4) the chemical treatment and bituminous coating are sealed around the post with a polyethylene membrane that protects the soil and the post.

Factory–applied heat–shrinked double layer Polyethylene wrap with uplift restraint notches

## Perma Column

Option #2 – A Less–Expensive Choice Compared to a Block Foundation




Perma–Columns are GluLam posts attached to five–foot precast concrete columns that keep wood out of the ground, ensuring your building's foundation will never rot. They are the first product to combine the economy of pole building construction with the durability of a concrete foundation. Simple installation with no waiting on concrete trucks. No treated wood in the ground. No more rot problems!

"Blessed are they whose hope and trust is in the Lord." – Teremiah 17:7

## **Golor Choices**

## See our Post Frame Color Visualizer at the rockymtncontractors.com website



Heat-formed Panel

Cold-formed Panel

We strive to make our color charts as precise as possible, but the accuracy of the painted chips is not guaranteed. For 100% color matching, please request a free metal sample.

## 12

the panel is formed and shaped.

## **Optional ZXL Screws with a 40 Year Warranty Now Available**

## **Golor Choices**



We strive to make our color charts as precise as possible, but the accuracy of the painted chips is not guaranteed. For 100% color matching, please request a free metal sample.

#### **Available in Multiple Panel Profiles**

#### Why Choose Textured?

Our textured panels continue to be very popular in residential applications. Homeowners like it because the unique textured surface redirects sunlight for less glare than smooth panels. Plus the textured panels are less prone to "oil canning" which makes for a more attractive roof. Contractors like it because the texture provides more grip during installation than smooth panels. Because the textured coating is baked into the metal coil at the factory, our textured panels carry the same 40-year film integrity warranty as our smooth panels.

#### Testimonial:

My husband and I contacted Rocky Mountain to have a three stall pole building style garage erected. We are very happy with the structure, quality of materials, and especially the craftmanship. There are so many beautiful options, such as cupolas, shutters, garage doors, etc., with which to customize your structure so that it will truly be unique.

Rocky Mountain Contractors are very professional and excellent at their trade. Throughout this whole process, all our questions and concerns were handled efficiently and with consideration. This building experience has been exceptional and we would not hesitate to call on them again.

- Gale Zelenack

"Be joyful in hope, patience in tribulation, faithful in prayer." - Romans 12:12

## **Base Prices**

24' x 24' x 8'	\$12,252
24' x 32' x 10'	\$14,833
24' x 40' x 10'	\$16,456
30' x 32' x 10'	\$16,305
30' x 40' x 10'	\$17,394
30' x 48' x 10'	\$20,631

- 1 9' x 7' Garage Door
- 36" 9–Lite Entry Door
- 12" Vented Eaves

14

30' x 50' x 12'	\$23.444
30' x 60' x 16'	
32' x 48' x 10'	
32' x 60' x 12'	
36' x 48' x 12'	
36' x 60' x 16'	
Prices Ir	

Vented Ridge

**Tax Included** 

- 28 Gauge Metal Roofing & Siding
- 40' x 60' x 10' ..... \$27,619 40' x 60' x 12' ..... \$33,414 40' x 60' x 14' ..... \$39,971 40' x 60' x 16' ..... \$44,141 50' x 100' x 16' ..... \$74,584 60' x 120' x 14' ..... \$95,600
- Installation & Trash Removal within 70 miles of Dalmatia PA.

## High Quality Construction Standards

## 10 YEAR Top to Bottom Warranty

The Best in the Industry

- Engineered Trusses at 48" Spacing.
- #1 Yellow Pine Double–Ply Headers— The Strongest Wood Available.
  - .60 Treated 4" x 6" Post up to 12' walls, 3–Ply 2' x 6' GluLam Post 14' and Higher Walls.
  - .60 Treated 2" x 8" Skirtboard.
  - Extra Strength Precast Footers set at 42" below Ground Level
  - 28 GA. G–100 Metal Roofing and Siding Heat–Formed with a 40 year Warranty.
  - Kiln Dried 2" x 4" Roof & Side Purlins at 24" spacing.
  - Never–Rust Fiberglass 9–Lite Entry Door Insulated with Grids Between the Glass.
    - 12" Vented Eaves & Vented Ridge—No Upcharge

High Quality CHI Garage Doors, Lifetime Warranty Against Rust.

All Our Buildings are Designed & Built to Meet or Exceed State & Local Building Codes for Wind & Snow Loads

"Be joybul in hope, patience in tribulation, baithbul in prayer." - Romans 12:12

## **Pole Building Options**

275 ea.

## Windows

• 36" x 40" Vertical Single Hung with Grids Our windows come insulated with screens

## **Overhead Doors**

High–Quality CHI Doors with Torsion Springs

ingit daanty on Dot		on opinigo		
Ν	on–Insulated	Vinyl–Backed R 7.9 Insulated	Steel–Backed R 9.6 Insulated	
• 9'x7'	1043.02 ea.	1315.90	1587.28	
• 9'x8'	1262 ea.	1562.68	2042.04	
• 9'x9' & 10'x9'	1818.18 ea.	2303.72	2962.54	
• 10'x10' & 10'x12'	2282.38 ea.	2852.98		
<ul> <li>12'x12' &amp; 16'x8'</li> </ul>	2532.04 ea.	3173.28		
• 12'x14' & 14'x14'	3889.64 ea.	4878.68	6255.40	
• 675 credit to chan	ge from a 9'x	7' to a larger	door.	
<ul> <li>45° Dutch Corners</li> </ul>			110 per door	
• 1 Row of Windows	in Overhead	Door	220	
Carriage Style Door Upgrade 436.70     (Includes 1 Row of Windows)				
Please specify doo	or color: White	e, Brown, Clay	, Almond	
Sliding Door, any S	Size Available	\$12 sq. f	t. \$1400 min.	
• Double Sliding Door, any Size \$15.73 sq. ft. \$1700 min.				
(All Sliding Doors are Constructed with 20 Gauge Steel Framing)				
Entry Doors	• Fihor	ilaee		
Entry Doors: Fiberglass				
• 36" 9–Lite or Solid Outswing Door 379.50 ea.				
• 72" Double 9–Lite or Solid Outswing Doors 1045 ea.				
Inswing (Includes Vinyl Jamb) add 192.50				
• Deadbolt add 82.50				
<ul> <li>Painted to Match (</li> </ul>	Painted to Match Garage Doors add 220			

## Siding

<ul> <li>Wainscoting (two-tone sides)</li> <li>Eave Side Lights (white or clear)</li> <li>Lifetime Warranty Vinyl Siding</li> <li>Tyvek under Vinyl Siding</li> <li>Shutters</li> </ul>	1	6.60 lin.ft. 13.20 sq.ft. 3.30 sq.ft. .55 sq.ft. 66 per set
Cupolas		
• 24" Louvered Style 632.50	Windows	825
• 36" Louvered Style 907.50	Windows	1182.50

48" Louvered Style1402.50 Windows 30" Weather Vanes

(Rooster, Eagle, Horse, etc. – More Options Available)

## **Finished Interiors**

<ul> <li>Metal Ceiling with R–30 Cellulose</li> </ul>	4.29 sq.ft.
• White Poly Interior Lining with R–19 Fiberglass	5.50 sq.ft.
<ul> <li>Metal Interior Lining with R–19 Fiberglass</li> </ul>	7.25 sq.ft.
• Trim Out Windows and Entry Doors w/White Poly	93.50 ea.
<ul> <li>Cut Around Electrical Outlets &amp; Lights</li> </ul>	11.00 ea.
<ul> <li>Ceiling Access Door 2'x4' Insulated</li> </ul>	302.50 ea.

### **Roofs** – 12" Vented Eave Overhangs Included

<ul> <li>12" Vented Gable Overhangs</li> <li>Extend Overhangs from 12" to 24"</li> <li>6/12 Pitch Attic Trusses, 35 PSF Storage Loading</li> <li>7/12 Pitch Attic Trusses, 35 PSF Storage Loading</li> <li>8/12 Pitch Attic Trusses, 35 PSF Storage Loading</li> <li>Gambrel Attic Trusses, 35 PSF Storage Loading</li> <li>3/4 T&amp;G OSB Attic Flooring with 1/2" OSB on sides</li> <li>36" Stairs with Railing</li> <li>36" L-Stairs with Railing</li> <li>Lifetime Warranty Shingled Roof (Includes Truss Spacing 24" OC &amp; 15 lb. Felt Paper)</li> <li>Skylight (White or Clear Panel)</li> <li>5" Seamless Gutters and Downspouts</li> <li>Stainless Snow Guards (protects your gutters)</li> <li>Leaf Guards for Rain Gutters</li> <li>R-7 Double Bubble Insulation (Condensation Barrier)</li> <li>ZXL 40-Year Warranty Screws</li> </ul>	17.60 lin.ft. 22.00 lin.ft. 5.23 sq.ft. 5.50 sq.ft. 6.33 sq.ft. 13.20 sq.ft. 6.33 sq.ft. 6.32.50 880 3.30 sq.ft. 6.60 sq.ft. 8.25 lin.ft. 10.25 ea. 4.68 lin.ft. 1.38 sq.ft. .33 sq.ft.
	-
· opgrade to zo dauge textured metal	1.00 34. 11.

### Posts

•	3-Ply 2'x6'	Glu–lam	Posts for	Walls un	1der 12'	High	35 / post
---	-------------	---------	-----------	----------	----------	------	-----------

- Green Posts (Heat Shrink Rubber Coated) 55 / post
- Perma columns (Concrete Post in the Ground) 325 / post

### **Floors**

• 4" Cement Floor 4000 psi	4.75 sq.ft.
<ul> <li>5" Cement Floor 4000 psi</li> </ul>	5.00 sq.ft.
6" Cement Floor 4000 psi	5.50 sq.ft.
• Apron 4" Cement (minimum charge is \$1584.00)	8.00 sq.ft.
• 6 mil Plastic (Vapor Barrier)	.35 sq.ft.
Fiber in Cement	.39 sq.ft.
Wire Mesh	.72 sq.ft.
• 6" Round Floor Drain with 2" Pipe to the Outside	357.50
• 4"x48" Trench Drain	467.50

1815

126.50



# **Exterior Home Improvements** • Roofing • Siding • Decks and Porches • Pavilions • and More

## **Garage Additions**



**Pavilions** 



**Roofing & Exteriors** 





Home Office 3563 Mahantongo Creek Road Dalmatia, PA 17017 merv@rockymtncontractors.com

## 717-979-5005 rockymtncontractors.com



Additional Sales Lot 389 Montour Blvd. Bloomsburg, PA 17815 mwstrickler@gmail.com



